

The markilux® with "Greater Arm Length than Width" the awning that throws a longer shadow


# Folding-arm Awning markilux<sup>®</sup> 1300 and markilux<sup>®</sup> 1400



(max. pitch 20°)

#### **Optional Accessories:**

Shadeplus
Electric operation and controls
Coverboard



Arm fixture to the torque bar

(markilux® 1300)



Awning during extension - arms above one another

(markilux® 1300)



(markilux® 1400)



(markilux® 1400)



Retracted showing the longer valance (25 cm) included in the awning price

(markilux® 1400)



Arm fixture to the front profile

(markilux® 1300)

# The markilux® 1300 Folding-arm Awning with Greater Arm Length than Width



									Approx. handle revs.	Approx	. extensio	n time in sec.3)	1) <b>not</b>	possible w	ith oversiz	ed material.			
Dimensions	Standard widths in cm.	150	175	200	225	250	300	350	Gearbox 5:1	Standar	rd motor	Radcontr. moto	1	rmediate si		•			
	Arm length 150 cm.			_ 2)	-	-	-	-	31	2	:3	19		<ol> <li>N.B. Motor stops automatically a – 4 minutes use to prevent overh</li> </ol>					
	Arm length 200 cm.				_ 2)	_ 2)	-	-	42	3	0	25		ninal r.p.m					
	Arm length 250 cm.	-					_ 2)	-	52	3	6	30				that a bank of same speed			
	Arm length 300 cm.	-	-					_ 2)	63	4	3	35		is due to		ices in the			
۵	Arm length 350 cm. 1)		-	-					73	4	.9	41	1.0.1	r.p.m. of the motors.					
	No. of brackets			2	!				14 rpm <sup>4)</sup> 17 rpm <sup>4)</sup>										
	Manual operation winding handle: 110, 140, 160, 180,			V					mallest av	vning		at the g	iven ar	m lengt		350			
	220 cm							$\vdash$											
	Servo-assisted manual operation			•					wning width	125		150	175	20	JO	225			
									lanual ope			ooxes empl		rm h	pevel	order			
	Motor drive								joint	eye	gear reduction	on with with			gear	number			
	switch recommended		proc	ceuro	_l switch	,					5:1			Г		72167. "L" 72168. "R"			
es	Switch recommended		pres	ssure	SWILCH	1		L							1 - black				
Available Accessories	Manually operated shadeplus	S	split in t					Motor drive Order No.											
			a wiu	ith of :	501 cr	п.		S	tandard motor	up to 2 fo	olding a	rms				776111			
	Coverboard with rubber sealing strip			V				Radio-controlled motor up to 2 folding arms 763371											
	Side blind		Possible dimensional variations: (in mm.)																
														d widths	Intermed	iate widths			
	Frame polyester coated							(	Overall width of the awning					Gear	Motor	Gear			
	as standard in colour*							-	Tolerances in	the wid	th		+0/-10	+5/-5	+ 0/- 15	+0/-15			
								-	Tolerances in	the exte	ension		+40	/ -40	+40	/ -40			
	Cover made of a brand make of Acrylic fibre or sunsilk			•								n mm.)	+40	/ -40	+40	/ -40			
	of a brand make of			•					Tolerances in wning cov			n mm.)		/ -40		/ -40			
	of a brand make of			<b>V</b>								n mm.)				diate widths			
	of a brand make of Acrylic fibre or sunsilk	up to	o an an	w leng	gth of	250 c	m	A	wning cov	er siz	es: (ir		Standar	d widths Gear	Interme	diate widths			
	of a brand make of Acrylic fibre or sunsilk	up to	o an ari	m len	gth of	250 c	m	A		er siz	es: (ir	ing width)	Standar Motor	d widths	Interme Motor 140	diate widths			
Not	of a brand make of Acrylic fibre or sunsilk  PVC cover	1 .		w leng	gth of	250 c	m	A	wning cov	er siz	es: (ir	ing width)	Standar Motor	d widths Gear	Interme Motor 140	diate widths  Gear  170			
Not	of a brand make of Acrylic fibre or sunsilk	1 .		m leng	gth of	250 с	m	A	wning cov	deduct fr	es: (in	ing width) xtension)	Standar Motor	d widths Gear	Interme Motor 140	diate widths  Gear  170			
	of a brand make of Acrylic fibre or sunsilk  PVC cover  available: motorised sha	adeplu	IS					A A	wning cov  Cover width = (  Cover length =	deduct fr (add to a	es: (in	ing width) xtension) es: (in mr	Standar Motor	d widths Gear	Interme Motor 140	diate widths  Gear  170			
* Wł	of a brand make of Acrylic fibre or sunsilk  PVC cover	adeplu 9, meta	IS	umini	um: F	RAL 9	006,	A A	wning cov  Cover width = (  Cover length =   wning cov	deduct fr (add to a	es: (in	ing width) xtension) es: (in mr	Standar Motor 1: 1:	d widths Gear 50 30	Interme Motor 140	diate widths  Gear  170  130			

N.B. Measure carefully! We will not take awnings back because of incorrect size. Awnings are made to measure.

The arm length is measured with the awning tilted at 15° from the wall over the cover to the leading edge of the front profile.

Make a special note if an awning is to be fitted into a recess/reveal, and note the recess/reveal width separately.

The operation side should be given as if seen from the outside.

Please consult the special notes contained in the general information/markilux fabric collections.

We reserve the right to make alterations without giving prior notice.

#### The markilux® 1400 **Folding-arm Awning** with Greater Arm **Length than Width**



								Approx. handle revs.	Approx. extensi	ion time in sec. <sup>3</sup>									
Dimensions	Standard widths in cm.	150	175	200	225	250	300	350	Gearbox 5 : 1	Standard motor	radcontr. moto	r l	2) intermediate sizes on request 3) N.B. Motor stops automatically after 3 minutes use to prevent overheating 4) Nominal r.p.m. It cannot be guaranteed that a bank o awnings will all run at the same speed						
	Arm length 150 cm.			_ 2)	-	-	-	-	22	23	19								
	Arm length 200 cm.				_ 2)	_ 2)	-	-	30	30	25								
	Arm length 250 cm.	-					_ 2)	-	37	36	30	awni							
	Arm length 300 cm.	-	-					_ 2)	45	43	35		is due to the tolerances in the r.p.m. of t motors.						
ā	Arm length 350 cm. 1)	-	-	-					52	49	41								
	No. of brackets				2					14 U/min. <sup>4)</sup>	17 U/min. <sup>4)</sup>	7 U/min. <sup>4)</sup>							
	Manual operation winding handle: 110, 140, 160, 180, 220 cm							Smallest awning width at the given arm length:  Arm length 150 200 250 300 350											
	220 CIII							A	wning width	125	150	175	20	0	225				
	Servo-assisted manual operation			V	1	oyed)													
S										eye gea				vel order					
<u>ë</u> .	Motor drive			V				$\vdash$	joint	reduct		nout ge	ar g	jear 72	number 2114. "L" *				
Ö	recommended switch		pre	ssure	switc	ch				5:				72	115. "R" *				
SS														1 = black;	3 = white				
000	Side blind			•				M	otor drive						rder Nr.				
0								0.451.111											
ğ								Standard motor up to 2 folding arms 77611											
Available Accessories	Frame polyester powder coated as standard in colour*			v				Radio-controlled motor up to 2 folding arms 763371											
	Cover made of a brand							P	ossible dir	mensional	variation	S: (in mn	า.)						
	name of acrylic material	<b>✓</b>								Standard	widths	Intermedi	ate widths						
	or sunsilk								Overall width	or the awning		Motor	Gear	Motor	Gear				
							Tolerances in	the width		+0/-10	+10/-0	+0/-10	+0/-15						
	PVC cover						-	Tolerances in	the extension	+40 / -40 +40 /		/-40							
		up to an arm length of 250 cm.					m.												
								Awning cover sizes: (in mm.)											
Not available: pitch adjustment gear,									Standar	Standard widths		Intermediate widths							
shadeplus, wall sealing profile, eaves fixture									Motor	Gear	Motor	Gear							
						Cover width = (	deduct from aw	ning width)	150 140		160								
						Cover length = (add to awning extension) 130 130													
Anni-																			
Awr								Awning cover tolerances: (in mm.)											
* White: RAL 9016, brown: RAL 8019, metallic aluminium: RAL 9006, light ivory: RAL 1015. Other RAL colours are available. Lead times will be given on request.					(	(Tolerances in the width and drop of the cover)				То	Tolerances								
					II					2000	+5	/ -5							
										3500	+8	/ -8							

N.B.

Measure carefully! We will not take awnings back because of incorrect size. Awnings are made to measure. Measure carefully: We will not take awnings back because of incorrect size. Awnings are made to measure.

The arm length is measured with the awning tilted at 15° from the wall over the cover to the leading edge of the front profile.

Make a special note if an awning is to be fitted into a recess, and note the recess width separately.

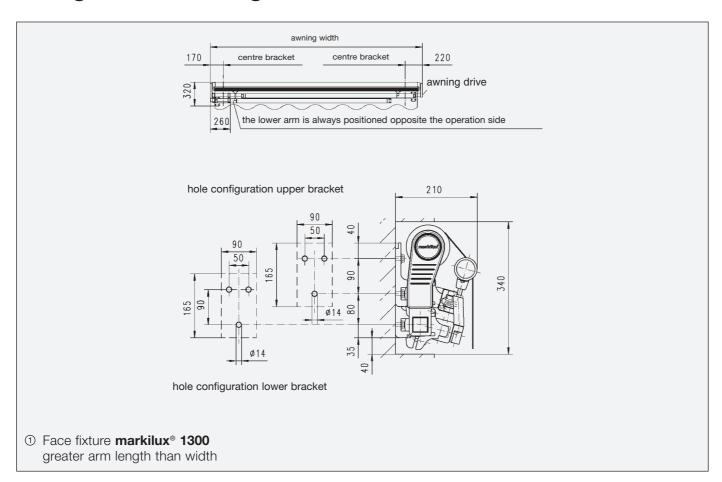
The operation side should be given as if seen from the outside.

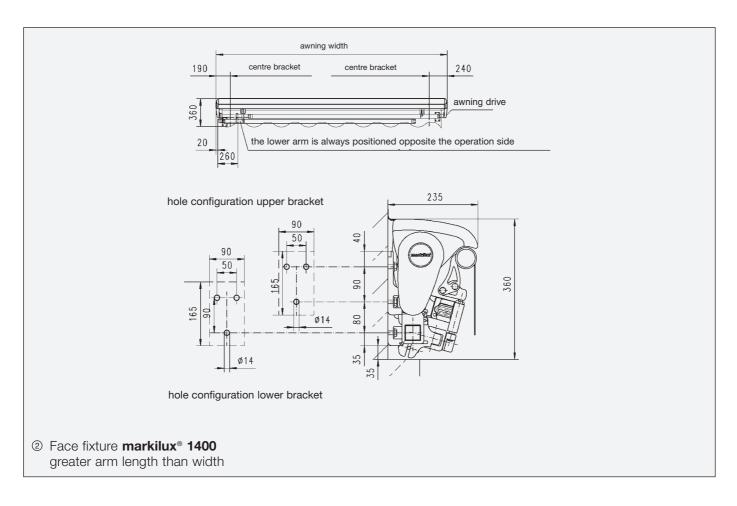
Please consult the special notes contained in the general information/markilux fabric collections.

We reserve the right to make alterations without giving prior notice.

For bracket an fixture possibilities v. 1400-4.

### How to fit the markilux® awning with greater arm length than width:





## How to fit the markilux® awning with greater arm length than width:

